

# **PRODUCT DATASHEET** FC 55 W/830

LUMILUX T5 FC | Circular fluorescent lamps 16 mm, with 2GX13 base



#### **AREAS OF APPLICATION**

- Public buildings
- Offices
- Restaurants
- Industry
- Shops
- Supermarkets and department stores
- Hotels

#### **PRODUCT BENEFITS**

- Extremely economical
- Good quality of light
- Excellent luminous flux
- Excellent uniform illumination with no shadows
- Good average life (with OSRAM ECG)

#### **PRODUCT FEATURES**

- Good color rendering group: 1B (R<sub>a</sub>: 80...89)
- Dimmable (from 100...1 % with QTi DALI/DIM ECG)
- Single-ended round fluorescent lamp
- Tube diameter: 16.0 mm



## **TECHNICAL DATA**

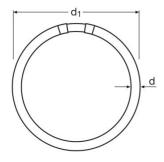
#### Electrical data

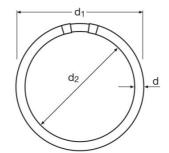
Nominal wattage	55.00 W
Rated wattage	55.00 W

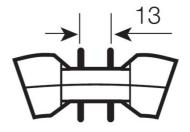
#### Photometrical data

Rated lamp efficacy (standard condition)	76 lm/W
Color rendering index Ra	≥80
Rated luminous flux	4200 lm
Luminous flux at 25 °C	4200 lm
Light color	830
Rated color temperature	3000 K
Nominal luminous flux	4200 lm
Light color (designation)	LUMILUX Warm White
Rated LLMF at 2,000 h	0.85
Rated LLMF at 4,000 h	0.83
Rated LLMF at 6,000 h	0.80
Rated LLMF at 8,000 h	0.80
Rated LLMF at 12,000 h	0.75

## Dimensions & weight







Tube diameter	16 mm			
Length	305.0 mm			
Length with base excl. base pins/connection	300.00 mm			
Diameter	16.0 mm			
Maximum diameter	16.0 mm			

## Temperatures & operating conditions

Rated ambient temp.w.max.luminous flux	35.0 °C
--	---------

## Lifespan

Service life	8000 h <sup>1)</sup>
Lifespan	12000 h <sup>1)</sup>
Rated lamp survival factor at 2,000 h	0.99
Rated lamp survival factor at 4,000 h	0.99
Rated lamp survival factor at 6,000 h	0.98
Rated lamp survival factor at 8,000 h	0.92
Rated lamp survival factor at 12,000 h	0.50
Operation mode LLMF/LSF	HF
Rated lamp life time	12000 h
Nominal lamp life time	12000 h

 $<sup>^{1)}</sup>$  With preheat ECG

## Additional product data

Base (standard designation)	2GX13			
Mercury content	3.8 mg			
Show WEEE picto	Yes			
Product remark	Suitable for ECG operation only			

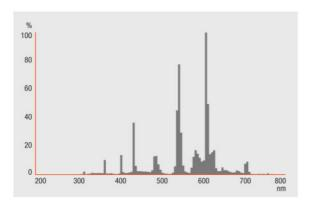
## Capabilities

Suitable for indoor	Yes
---------------------	-----

### Certificates & standards

Energy efficiency class	A
Energy consumption	61 kWh/1000h

## **Light Distribution**



Spectral power distribution

#### **SYSTEM GUARANTEE**

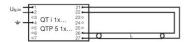
OSRAM System+ Guarantee in combination with OSRAM ECGs

## **EQUIPMENT / ACCESSORIES**

- Exclusively for operation on electronic control gears

## **SAFETY ADVICE**

In case of lamp breakage: www.ledvance.com/brokenlamp





Circuit diagram

Circuit diagram

#### **LOGISTICAL DATA**

Product code	Product description	Packaging unit (Pieces/Unit)	Dimensions (length x width x height)	Volume	Gross weight
4050300528601	FC 55 W/830	Shipping carton box 12	375 mm x 320 mm x 328 mm	39.36 dm³	2787.00 g

The mentioned product code describes the smallest quantity unit which can be ordered. One shipping unit can contain one or more single products. When placing an order, for the quantity please enter single or multiples of a shipping unit.

#### **REFERENCES / LINKS**

For more information on the system guarantee and the terms and conditions of the guarantee visit

www.ledvance.com/system-guarantee

#### **DISCLAIMER**

Subject to change without notice. Errors and omission excepted. Always make sure to use the most recent release.

FC 55 W/830 PRODUCT DATASHEET

## LUMILUX T5 FC | Circular fluorescent lamps 16 mm, with 2GX13 base

Product name	Product name ECG	EAN	Nominal current	Nominal wattage + Power loss	Luminous flux at 35 °C	Number of lighting outlets
FC 55 W/830	QTi 1x28/54 DIM	4050300870588	0.26 A	59.00 W	4450 lm	1
	QTi 1x35/49/80 GII	4008321383372	0.26 A	59.00 W	4200 lm	1
	QTi 2x28/54 DIM	4050300870717	0.51 A	115.00 W	4450 lm	2
	QTi 2x35/49/80 GII	4008321658951	0.53 A	119.00 W	4200 lm	2
	QTi DALI 1x28/54 DIM	4050300870809	0.26 A	59.00 W	4450 lm	1
	QTi DALI 2x28/54 DIM	4050300870502	0.51 A	115.00 W	4450 lm	2
	QTP-FC 1x55	4008321537041	0.26 A	59.00 W	4200 lm	1