

# PRODUCT DATASHEET P MR11 35 36° 4 W/4000K GU4

# PARATHOM MR11 12 V | Low-voltage LED reflector lamps MR11 with retrofit pin base



# AREAS OF APPLICATION

- Display cabinets and shop windows
- Museums, art galleries
- Exhibition rooms
- Residential interiors
- As a downlight for marking walkways, doors, stairs, etc.
- Outdoor applications only in suitable luminaires

# **PRODUCT BENEFITS**

- Long lifetime of up to 15,000 h
- Low energy consumption
- Easy relamping thanks to compact design and GU4 base

#### **PRODUCT FEATURES**

- Professional LED alternative to halogen MR11 lamps
- Mercury-free lamps



# **TECHNICAL DATA**

# Electrical data

Rated wattage	4.00 W
Nominal wattage	4.00 W
Nominal voltage	12 V
Claimed equiv. conventional lamp power	35 W
Max. lamp no. on circuit break. 10 A (B)	27
Max. lamp no. on circuit break. 16 A (B)	44
Operating frequency	5060 Hz
Power factor λ	> 0.50

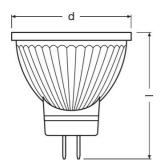
#### Photometrical data

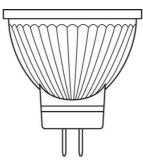
Nominal luminous flux	345 lm
Rated luminous flux	345 lm
Rated color temperature	4000 К
Lumen main.fact.at end of nom.life time	0.70
Light color (designation)	Cool White
Color temperature	4000 К
Luminous flux	345 lm
Color rendering index Ra	≥80
Standard deviation of color matching	≤6 sdcm
Color rendering index Ra	≥80
Nominal useful luminous flux 90°	345 lm
Rated useful luminous flux 90°	345 lm
Rated peak intensity	600 cd

# Light technical data

Beam angle	36 °
Warm-up time (60 %)	< 0.50 s
Starting time	< 0.5 s
Nominal beam angle	36 °
Rated beam angle (half peak value)	36.00 °

# Dimensions & weight





Overall length	38.0 mm
Diameter	35.0 mm
Outer bulb	MR35
Length	38.0 mm
Maximum diameter	35.0 mm

# Temperatures & operating conditions

Maximum temperature at tc test point	85 ℃
--------------------------------------	------

#### Lifespan

Nominal lamp life time	15000 h
Rated lamp life time	15000 h
Number of switching cycles	100000

# Additional product data

Base (standard designation)	GU4	
Mercury content	0.0 mg	
Mercury-free	Yes	
Show WEEE picto	Yes	
Product remark	All technical parameters apply to the entire lamp/Due to the complex production process for light-emitting diodes, the typical values shown for the technical LED parameters are purely statistical values that do not necessarily match the actual technical parameters of each individual product, which can vary from the typical value	

# Capabilities

Dimmable	No	
Certificates & standards		
Energy efficiency class	A+	

#### **Energy consumption**

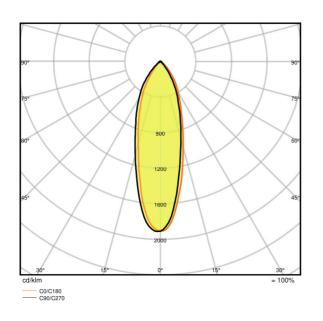
5 kWh/1000h

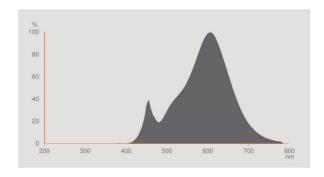
# Country-specific categorizations

Order reference

LEDPMR113536 4W

# Light Distribution





LDC typ polar

# LOGISTICAL DATA

Product code	Packaging unit (Pieces/Unit)	Dimensions (length x width x height)	Gross weight	Volume
4058075105256	Folding carton box 1	36 mm x 36 mm x 46 mm	22.00 g	0.06 dm <sup>3</sup>
4058075105263	Shipping carton box 10	188 mm x 78 mm x 55 mm	368.00 g	0.81 dm³
4058075140127	Shipping carton box 80	201 mm x 169 mm x 240 mm	3127.00 g	8.15 dm³

Spectral power distribution

The mentioned product code describes the smallest quantity unit which can be ordered. One shipping unit can contain one or more single products. When placing an order, for the quantity please enter single or multiples of a shipping unit.

#### **REFERENCES / LINKS**

- For further products and actual information concerning LED lamps see
- www.ledvance.com/ledlamps

For Guarantee see

www.ledvance.com/guarantee

### Further information see

www.ledvance.com/low-voltage-ledlamps

#### DISCLAIMER

Subject to change without notice. Errors and omission excepted. Always make sure to use the most recent release.